



Hospice Partner Level 5 Report Template

Please use this template to keep track of your Level 5 activities throughout the year. Please see the resources available at the bottom of the Level 5 Requirements page for additional assistance. Information input into your Level 5 Report on the WHV Partner Portal is automatically deleted after 90 days. When you have completed <u>all</u> Level 5 activities, please use this template as an aid in completing your Level 5 Report on the <u>Partner Portal</u>.

Level 5 Activities Breakdown

Level 5 Activity Breakdown

1 Organization Education

- 4 Staff & Volunteer Trainings & Psych Armor's "15 Things"
- Vietnam Focused Trainings
- VA Accredited Agent
- VA Fact Sheet
- Screening Guide
- Standards of Practice

2 Community Engagement

- □ 3 Community Presentations (including 1 panel)
- □4 Vet-to-Vet Cafes
- 2 Community & State-wide Events (one must be a Welcome Home Vietnam Veterans Day)

Volunteer Program

- Vet-to-Vet Volunteers
 Orientation
- Process Volunteer
- Activities

Data Collection

- Dy connect Incidents of PTSD, Moral Injury, and Suicidality & treatment used
- Pinning Ceremonies

Annual Report



Hospice Partner – Level 5 Report

Section 1: Organization Education

Staff & Volunteer Trainings – Continue to integrate a minimum of 4 Veteran-specific presentations into staff and volunteer orientations and ongoing trainings. Provide details in the table below.

Education Name	Frequency of Education	Number of staff/volunteer participants	Key resources (Flyer, presentation, link to video)
Edu 1			
Edu 2			
Edu 3			
Edu 4			

Include PsychArmor's "15 Things Veterans Want You To Know" into staff trainings*

Yes, "15 Things veterans Want You To Know" is included in our staff trainings.

Frequency of Staff and Volunteer Orientation*

▼

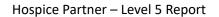
Select frequency

Total Number of Staff in Orientations and Trainings*

Total Number of Volunteers in Orientations and Trainings*

Vietnam Veterans-focused Training

View the <u>PTSD in Vietnam Veterans</u> webinar, <u>Moral Injury in Vietnam Veterans</u> webinar, and <u>Suicide Prevention in Vietnam Veterans</u>.





Please list any Vietnam-focused Trainings your organization completes supplemental to the required trainings in the space below.

Education Name	Frequency of Education	Number of Staff/Volunteer Participants	Key resources (flyers, presentation, link to video, etc.)
Edu 1			
Edu 2			
Edu 3			
Edu 4			

Staff watched PTSD in Vietnam Veterans webinar*

□ Yes

Number of staff and volunteers that watched PTSD in Vietnam Veterans webinar*

Staff watched Moral Injury in Vietnam Veterans webinar*

□ Yes

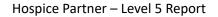
Number of staff and volunteers that watched Moral Injury in Vietnam Veterans webinar*

Staff watched Suicide Prevention in Vietnam Veterans webinar*

□ Yes

Number of staff and volunteers that watched Suicide Prevention in Vietnam Veterans webinar*

Page **3** of **11**





Have a VA Accredited Agent on staff and/or a relationship with Veteran Service Officer (VSO)

Do you have an Accredited Agent on staff and/or a relationship with a VSO?*

□ Yes

Complete and update VA Fact Sheet

Upload Updated VA Fact Sheet* Accepted file types: pdf, doc, docx, xls, xlsx, ppt, pptx, Max. file size: 50 MB, Max. files: 1.

Integrate the Screening Guide for Veterans into your Patient Care Plans.

Describe what you learned by reviewing the Screening Guide for Veterans. Describe implementation of this guide into patient care plans. Provide information regarding how many patients you are using this Screening Guide with (note: screenings must be completed with every Veteran).

Upload Screening Guide Review* Accepted file types: pdf, doc, docx, xls, xlsx, ppt, pptx, Max. file size: 50 MB, Max. files: 1.

Screening Guide Implementation Response:*

Review <u>NHPCO Standards of Practice for Hospice Programs</u> (2022)

 Yes, our organization reviewed NHPCO Standards of Practice for Hospice Programs (2022)*

Number of staff that reviewed NHPCO Standards of Practice for Hospice Programs (2022)*



Section 2: Community Engagement

HVP Community Educational Presentations

In collaboration with your Hospice-Veteran Partnership (HVP), conduct at least 3 virtual or in-person community educational presentations. Venues can include Veteran organizations (American Legion, Stand Down, VA Facility, VFW, etc.), community organizations (chamber of commerce, churches, rotary club, etc.) or healthcare venues (adult day health care, assisted living, hospitals, nursing home, etc.). You may conduct a combination of educational and community service community events. One of your educational presentations must include a panel discussion that consists of two or more speakers.

Community Presentation (describe activity)	Date	Number of Participants	Key resources (flyer, photos, link to videos, etc.)



Vet-to-Vet Cafes Host a minimum of 4 Vet-to-Vet Cafes. These events are a casual opportunity to bring Veterans together and provide them with a space to share their experiences.

Vet-to-Vet Café	Date	Number of Participants	Key Resources (flyers, phos, link to video, etc.)

Two Community and State-wide Events

One must be a Welcome Home Vietnam Veterans Day event; this event can be done virtually and can include other era-specific Veterans. The other community/state-wide event can be fulfilled by community service activities, such as making conducting a food or clothing drive for local Veterans or hosting a Veterans Stand Down.

Community or State-wide Event

Title*

Description of event*

Upload Key Resources * Flyers, pictures, videos, etc.





Welcome Home Vietnam Veterans Day Event

Title*

Description of event*

Upload Key Resources * Flyers, pictures, videos, etc.



Section 3: Volunteer Program

Veteran-to-Veteran Volunteer Program

Hospices must be actively recruiting Vet-to-Vet volunteers. Please describe the number of Vetto-Vet volunteers as well as the orientation process and activities these volunteers participate in. Please keep in mind hospice volunteer training isn't necessary for Veteran volunteers who are supporting in other ways (writing letters, quilt making etc.).

Total Number of Vet-to-Vet Volunteers*

Orientation Process*

Please describe the orientation training process for Vet-to-Vet volunteers.

Volunteer Activities Please describe the activities that Vet-to-Vet Volunteers engage in.

Volunteer Activities	Date	Number of Participants	Key Resources (flyers, photos, link to video, etc.)



Section 4: Data Collection

Data Collection

As you complete Level 5, we require you to keep track of patient data. In this section, please provide a summary of Veteran service usage and pinning ceremonies. Data should be collected over a 9-month period, at minimum.

VA Services: Provide a count for the number of Veteran patients in each category.

Number enrolled in VA prior to admission*

Number receiving VA Benefits at time of admission*

Number who requested and/or assisted with enrolling in benefits at time of admission*

Number who refused or declined VA benefits*

Veterans Served

Total Number of Veterans Served by your hospice organization*

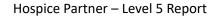
Period of Service Breakdown

Number of WWII Veterans Served*



Number of Korean War Veterans Served*

Number of Cold War Veterans Served*





Number of Vietnam Veterans Served*

Number of Gulf War Veterans Served*

Number of Peace Time Veterans Served*

Number of Afghanistan/Iraq (OEF/OIF) Veterans Served*

Number of Other Veterans Served*

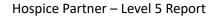
Vietnam Veteran Specific Services

How many Vietnam Veterans were treated for PTSD?*

How many Vietnam Veterans were treated for Moral Injury?*

How many Vietnam Veterans were treated for Suicide Prevention?*

What treatments were used? *





Pinning and Recognition Ceremonies*

Describe any pinning and recognition ceremonies your organization held including the total number of Veterans pinned.

Pinning Ceremonies	Location	Number of Participants	Key Resources (flyers, photos, link to video, etc.)

Total Number of Vets Pinned*

Additional Information

Upload Annual Report* See Level 5 Overview for template. Accepted file types: pdf, doc, docx, xls, xlsx, ppt, pptx, Max. file size: 50 MB, Max. files: 1.